Triad Challenge League

North Carolina, USA

Standings

Choose a division:
Spring 2010 - Triad Challenge League

Spring 2010 - Triad Challenge League - U10 Boys Blue

U10B-B

Teams	W	L	T	GP	GF	GA	PTS
1JSC Jammers Gold	7	1	0	8	32	12	21
2KSA Falcons	6	1	1	8	32	15	19
3YSA Crossfire	3	4	1	8	22	20	10
4GRYSA Fighting Peruchos	3	5	0	8	19	35	9
5DC United	2	4	2	8	17	21	8
6GUFC Cosmos	1	7	0	8	17	36	3

W: Wins, L: Losses, T: Ties, GP: Games Played, GF: Goals For, GA: Goals Against,
PTS: Total Points, RPTS: Referee Points, SPTS: Sportsmanship Points, CSTM: Custom Points
Note: Standings do not include games played against non-conference teams.

Copyright © Clubspaces. All Rights Reserved.

Clubspaces
powered by active.com PARTNERED WITH ESPN

ADMIN

Triad Challenge League

North Carolina, USA

Standings

Choose a division:
Spring 2010 - Triad Challenge League

Spring 2010 - Triad Challenge League - U10 Boys Red

U10B-R

Teams	W	L	T	GP	GF	GA	PTS
1JSC Jammers Blue	4	3	1	8	32	23	13
2MYSA Firecrackers	4	3	1	8	35	38	13
3NDSL Sidekicks Orange	3	2	3	8	28	28	12
4CCSC Rowdies	3	3	2	8	29	29	11
5GUFC Fire	3	4	1	8	24	27	10
6MYSA Strikers	3	5	0	8	26	29	9

W: Wins, L: Losses, T: Ties, GP: Games Played, GF: Goals For, GA: Goals Against,
PTS: Total Points, RPTS: Referee Points, SPTS: Sportsmanship Points, CSTM: Custom Points
Note: Standings do not include games played against non-conference teams.

Copyright © Clubspaces. All Rights Reserved.

Clubspaces
powered by active.com PARTNERED WITH ESPN

ADMIN

Triad Challenge League

North Carolina, USA

- Home
- Teams
- Schedules
- Standings
- Rules & Policies
- Forms
- Links
- League Info
- Associations
- Maps
- Venues
- CHALLENGEfest 2010
- Archived Standings
- About Us

Standings

Choose a division:
Spring 2010 - Triad Challenge League

Spring 2010 - Triad Challenge League - U10 Boys White

U10B-W

Teams	W	L	T	GP	GF	GA	PTS
1ICRD Strikers	7	0	1	8	40	14	22
2YSA Cobras	6	2	0	8	34	12	18
3BSC White	3	3	2	8	22	22	11
4NDSL Sidekicks Black	3	4	1	8	29	28	10
5TASC White	3	5	0	8	24	25	9
6ICRD AC Charge	0	8	0	8	5	53	0

W: Wins, L: Losses, T: Ties, GP: Games Played, GF: Goals For, GA: Goals Against,
PTS: Total Points, RPTS: Referee Points, SPTS: Sportsmanship Points, CSTM: Custom Points
Note: Standings do not include games played against non-conference teams.

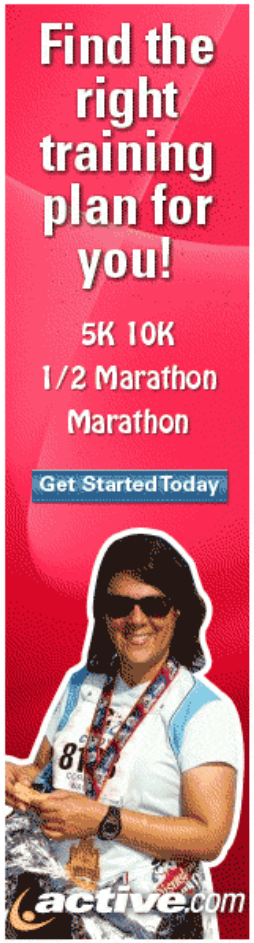

Copyright © Clubspaces. All Rights Reserved.

ADMIN

Triad Challenge League

North Carolina, USA

Standings

Choose a division:
Spring 2010 - Triad Challenge League

Spring 2010 - Triad Challenge League - U10 Girls

U10G

Teams	W	L	T	GP	GF	GA	PTS
1GRYSA Tornadoes	7	0	1	8	28	7	22
2ICRD Lady Panthers	6	2	0	8	27	24	18
3JSC Jammers Gold	4	1	3	8	26	13	15
4DC United	4	2	2	8	31	17	14
5MYSA Hurricanes	4	2	2	8	26	24	14
6NDSL Lady Sidekicks	3	1	4	8	20	15	13
7WOW Explosion	3	4	1	8	20	19	10
8YSA Swat	3	4	1	8	20	24	10
9NTSC Spirits	2	3	3	8	16	13	9
10JSC Jammers Blue	2	4	2	8	23	27	8
11GRYSA Storm	1	3	4	8	21	26	7
12YSA Explosion	1	6	1	8	20	34	4
13CCSC Power	0	8	0	8	2	37	0

W: Wins, L: Losses, T: Ties, GP: Games Played, GF: Goals For, GA: Goals Against,
PTS: Total Points, RPTS: Referee Points, SPTS: Sportsmanship Points, CSTM: Custom Points
Note: Standings do not include games played against non-conference teams.

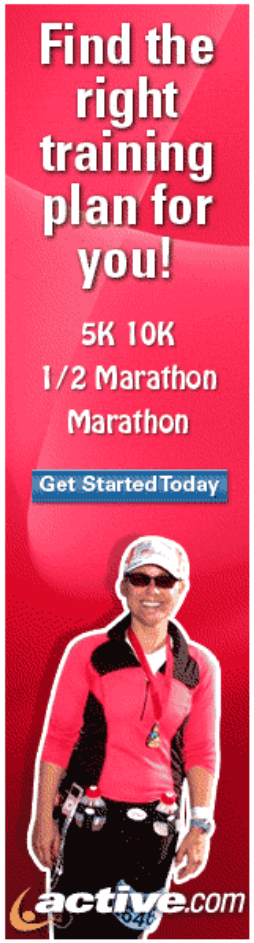

Copyright © Clubspaces. All Rights Reserved.

Triad Challenge League

North Carolina, USA

Standings

Choose a division:
Spring 2010 - Triad Challenge League

Spring 2010 - Triad Challenge League - U11 Boys Blue

U11B-B

Teams	W	L	T	GP	GF	GA	PTS
1YSA Blast	6	0	2	8	20	6	20
2JSC Jammers Gold	5	2	1	8	23	13	16
3GUFC Hurricanes	5	2	1	8	27	16	16
4GUFC Strykers	5	3	0	8	22	16	15
5ICRD Fire	4	4	0	8	25	20	12
6ICRD 98 Blue	2	4	2	8	11	14	8
7TCYSA Twins Red	1	6	1	8	8	26	4
8GYSA Dynamo United	0	7	1	8	3	28	1

W: Wins, L: Losses, T: Ties, GP: Games Played, GF: Goals For, GA: Goals Against,
PTS: Total Points, RPTS: Referee Points, SPTS: Sportsmanship Points, CSTM: Custom Points
Note: Standings do not include games played against non-conference teams.

Copyright © Clubspaces. All Rights Reserved.

Clubspaces
powered by active.com PARTNERED WITH ESPN

ADMIN

Join Now
Active Ambassadors
SAVE on Southwest Florida Golf!
WCIGOLF.com
Book Now!

Triad Challenge League

North Carolina, USA

Home
Teams
Schedules
Standings
Rules & Policies
Forms
Links
League Info
Associations
Maps
Venues
CHALLENGEfest 2010
Archived Standings
About Us

Standings

Choose a division:
Spring 2010 - Triad Challenge League

Spring 2010 - Triad Challenge League - U11 Boys Red

U11B-R

Teams	W	L	T	GP	GF	GA	PTS
1URYSA Revolution	7	0	1	8	30	5	22
2ICRD Statesville Synergy	6	2	0	8	27	14	18
3TASC White	5	2	1	8	23	8	16
4KSA Sting	5	2	0	7	22	12	15
5WOW Explosion Red	2	3	2	7	7	18	8
6GYSA Dynamo Silver	2	5	1	8	8	19	7
7TCYSA Twins Navy	2	5	1	8	13	20	7
8JSC Jammers Blue	2	5	0	7	10	16	6
9DC United	0	7	0	7	6	34	0

W: Wins, L: Losses, T: Ties, GP: Games Played, GF: Goals For, GA: Goals Against,
PTS: Total Points, RPTS: Referee Points, SPTS: Sportsmanship Points, CSTM: Custom Points
Note: Standings do not include games played against non-conference teams.

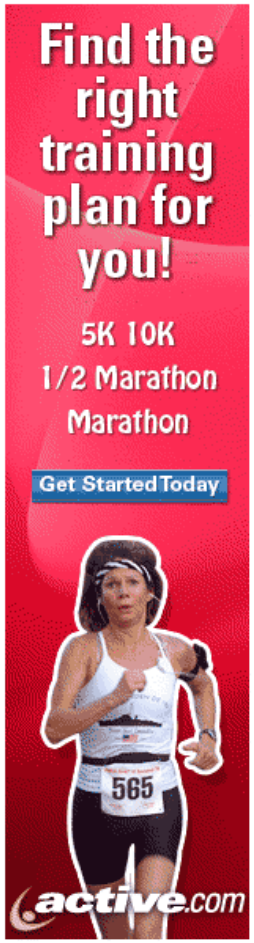

Copyright © Clubspaces. All Rights Reserved.

ADMIN

Clubspaces
powered by active.com PARTNERED WITH ESPN

Triad Challenge League

North Carolina, USA

Home
Teams
Schedules
Standings
Rules & Policies
Forms
Links
League Info
Associations
Maps
Venues
CHALLENGEfest 2010
Archived Standings
About Us

Standings

Choose a division:
Spring 2010 - Triad Challenge League

Spring 2010 - Triad Challenge League - U11 Girls

U11G

Teams	W	L	T	GP	GF	GA	PTS
1GUFC Galaxy	7	1	0	8	24	7	21
2GRYSA Peruchas	6	1	1	8	27	10	19
3ICRD Blue Jays	4	2	2	8	27	17	14
4KSA Lady Sting	4	2	1	7	21	15	13
5TCYSA Twins Navy	4	3	1	8	19	19	13
6TCYSA Twins Red	3	5	0	8	15	21	9
7DC United	2	6	0	8	12	28	6
8CCSC Dynamite	1	6	1	8	7	26	4
9TASC White	1	6	0	7	7	16	3

W: Wins, L: Losses, T: Ties, GP: Games Played, GF: Goals For, GA: Goals Against,
PTS: Total Points, RPTS: Referee Points, SPTS: Sportsmanship Points, CSTM: Custom Points
Note: Standings do not include games played against non-conference teams.

Copyright © Clubspaces. All Rights Reserved.

Clubspaces
powered by active.com PARTNERED WITH ESPN

Fuel your SuperActive Summer with
Summer Feel Good Specials
Click for full menu and details
Jamba Juice.
SAVE on Southwest Florida Golf!
WCIGOLF.com
Book Now!

Triad Challenge League

North Carolina, USA

Home
Teams
Schedules
Standings
Rules & Policies
Forms
Links
League Info
Associations
Maps
Venues
CHALLENGEfest 2010
Archived Standings
About Us

Standings

Choose a division:
Spring 2010 - Triad Challenge League

Spring 2010 - Triad Challenge League - U12 Boys Blue

U12B-B

Teams	W	L	T	GP	GF	GA	PTS
1KSA Falcons	6	1	1	8	34	7	19
2GRYSA Thunder	5	0	3	8	16	9	18
3GUFC Hammerheads	5	1	2	8	18	8	17
4TCYSA Twins Red	3	4	1	8	24	27	10
5TCYSA Twins Royal	2	5	1	8	14	23	7
6PSA Stars White	2	6	0	8	18	34	6
7TCYSA Twins Navy	0	6	2	8	11	27	2

W: Wins, L: Losses, T: Ties, GP: Games Played, GF: Goals For, GA: Goals Against,
PTS: Total Points, RPTS: Referee Points, SPTS: Sportsmanship Points, CSTM: Custom Points
Note: Standings do not include games played against non-conference teams.

Find the right training plan for you!
5K 10K
1/2 Marathon
Marathon
Get Started Today
active.com

Copyright © Clubspaces. All Rights Reserved.

Clubspaces
powered by active.com. PARTNERED WITH ESPN

ADMIN

Triad Challenge League

North Carolina, USA

Home
Teams
Schedules
Standings
Rules & Policies
Forms
Links
League Info
Associations
Maps
Venues
CHALLENGEfest 2010
Archived Standings
About Us

Standings

Choose a division:
Spring 2010 - Triad Challenge League

Spring 2010 - Triad Challenge League - U12 Boys Red

U12B-R

Teams	W	L	T	GP	GF	GA	PTS
1ICRD Blades	7	1	0	8	49	10	21
2WOW Explosion	7	1	0	8	47	10	21
3GUFC Earthquakes	6	2	0	8	24	9	18
4DC United	4	2	1	7	18	16	13
5GYSA Dynamo Silver	4	4	0	8	15	16	12
6GYSA Dynamo United	3	3	2	8	14	17	11
7NTSC Strikeforce	2	3	2	7	15	22	8
8KSA Sting	1	5	1	7	13	25	4
9ICRD AC Charge	1	7	0	8	15	41	3
10TASC White	0	7	0	7	5	49	0

W: Wins, L: Losses, T: Ties, GP: Games Played, GF: Goals For, GA: Goals Against,
PTS: Total Points, RPTS: Referee Points, SPTS: Sportsmanship Points, CSTM: Custom Points
Note: Standings do not include games played against non-conference teams.

Copyright © Clubspaces. All Rights Reserved.

Clubspaces
powered by active.com PARTNERED WITH ESPN

Triad Challenge League

North Carolina, USA

Home
Teams
Schedules
Standings
Rules & Policies
Forms
Links
League Info
Associations
Maps
Venues
CHALLENGEfest 2010
Archived Standings
About Us

Standings

Choose a division:
Spring 2010 - Triad Challenge League

Spring 2010 - Triad Challenge League - U12 Girls Blue

U12G-B

Teams	W	L	T	GP	GF	GA	PTS
1DC United	7	0	1	8	25	14	22
2YSA Xtreme	5	1	2	8	19	10	17
3CCSC Lady Renegades	4	1	3	8	26	17	15
4NDSL Lady Sidekicks	3	3	2	8	17	13	11
5TCYSA Lady Twins Royal	2	5	1	8	13	23	7
6GYSA Twisters Silver	2	6	0	8	8	13	6
7WOW Explosion	0	7	1	8	7	25	1

W: Wins, L: Losses, T: Ties, GP: Games Played, GF: Goals For, GA: Goals Against,
PTS: Total Points, RPTS: Referee Points, SPTS: Sportsmanship Points, CSTM: Custom Points
Note: Standings do not include games played against non-conference teams.

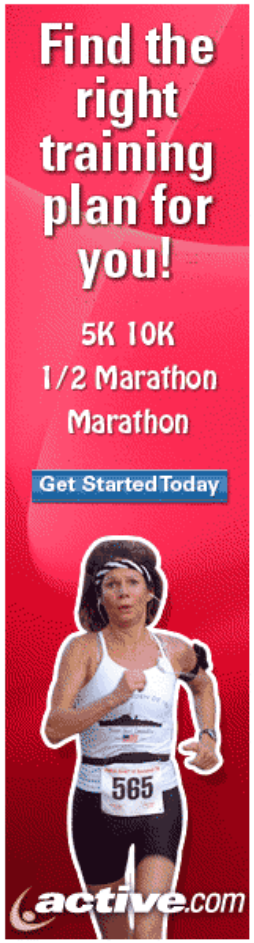

Copyright © Clubspaces. All Rights Reserved.

Clubspaces
powered by active.com PARTNERED WITH ESPN

ADMIN

Triad Challenge League

North Carolina, USA

Home
Teams
Schedules
Standings
Rules & Policies
Forms
Links
League Info
Associations
Maps
Venues
CHALLENGEfest 2010
Archived Standings
About Us

Standings

Choose a division:
Spring 2010 - Triad Challenge League

Spring 2010 - Triad Challenge League - U12 Girls Red

U12G-R

Teams	W	L	T	GP	GF	GA	PTS
1TCYSA Lady Twins Red	5	1	2	8	16	5	17
2ICRD Storm	3	1	4	8	10	4	13
3URYSA Comets	4	3	1	8	12	11	13
4GRYSA Hurricanes	4	3	1	8	16	15	13
5PSA Lady Stars White	2	3	3	8	7	13	9
6MYSA Lady Thunder	2	4	2	8	10	15	8
7GUFC Grey	0	5	3	8	8	16	3

W: Wins, L: Losses, T: Ties, GP: Games Played, GF: Goals For, GA: Goals Against,
PTS: Total Points, RPTS: Referee Points, SPTS: Sportsmanship Points, CSTM: Custom Points
Note: Standings do not include games played against non-conference teams.



Copyright © Clubspaces. All Rights Reserved.

Clubspaces
powered by active.com PARTNERED WITH ESPN

ADMIN

Triad Challenge League

North Carolina, USA

Home
Teams
Schedules
Standings
Rules & Policies
Forms
Links
League Info
Associations
Maps
Venues
CHALLENGEfest 2010
Archived Standings
About Us

Standings

Choose a division:
Spring 2010 - Triad Challenge League

Spring 2010 - Triad Challenge League - U13 Boys

U13B

Teams	W	L	T	GP	GF	GA	PTS
1NDSL Sidekicks	8	0	0	8	32	2	24
2GUFC Independiante Santa Fe	7	1	0	8	44	13	21
3CCSC Elite	6	2	0	8	42	11	18
4DC United	5	2	1	8	36	17	16
5GUFC Stingrays	4	2	2	8	46	19	14
6WOW Explosion	4	3	1	8	25	13	13
7PTFC Grey	3	2	3	8	19	20	12
8TCYSA Twins Navy	3	4	1	8	20	20	10
9TCYSA Twins Black	3	4	1	8	19	28	10
10BSC White	1	4	3	8	6	26	6
11GUFC Hurricanes	2	5	0	7	14	36	6
12ICRD Tornadoes	1	5	2	8	11	32	5
13URYSA Panthers Red	0	6	0	6	3	29	0
14TASC White Galaxy	0	7	0	7	4	55	0

W: Wins, L: Losses, T: Ties, GP: Games Played, GF: Goals For, GA: Goals Against,
PTS: Total Points, RPTS: Referee Points, SPTS: Sportsmanship Points, CSTM: Custom Points
Note: Standings do not include games played against non-conference teams.

Copyright © Clubspaces. All Rights Reserved.

Clubspaces
powered by active.com PARTNERED WITH ESPN

ADMIN

Triad Challenge League

North Carolina, USA

Home
Teams
Schedules
Standings
Rules & Policies
Forms
Links
League Info
Associations
Maps
Venues
CHALLENGEfest 2010
Archived Standings
About Us

Standings

Choose a division:
Spring 2010 - Triad Challenge League

Spring 2010 - Triad Challenge League - U13-14 Girls Blue

U13-14G-B

Teams	W	L	T	GP	GF	GA	PTS
1NTSC Spirits (U13)	7	0	1	8	23	5	22
2NTSC Spirits (U14)	6	1	1	8	14	3	19
3TCYSA Twins Royal (U14)	4	2	2	8	11	5	14
4TCYSA Twins Red (U13)	3	3	2	8	14	12	11
5CCSC Galaxy	2	5	1	8	11	15	7
6GUFC Courage White	2	6	0	8	6	18	6
7NDSL Lady Sidekicks	0	7	1	8	4	25	1

W: Wins, L: Losses, T: Ties, GP: Games Played, GF: Goals For, GA: Goals Against,
PTS: Total Points, RPTS: Referee Points, SPTS: Sportsmanship Points, CSTM: Custom Points
Note: Standings do not include games played against non-conference teams.

Copyright © Clubspaces. All Rights Reserved.

Clubspaces
powered by active.com PARTNERED WITH ESPN

Triad Challenge League

North Carolina, USA

Home
Teams
Schedules
Standings
Rules & Policies
Forms
Links
League Info
Associations
Maps
Venues
CHALLENGEfest 2010
Archived Standings
About Us

Standings

Choose a division:
Spring 2010 - Triad Challenge League

Spring 2010 - Triad Challenge League - U13-14 Girls Red

U13-14G-R

Teams	W	L	T	GP	GF	GA	PTS
1MYSA Lunachicks	7	0	1	8	23	6	22
2BSC White	5	1	2	8	7	3	17
3ICRD Lady Fire	3	2	3	8	14	12	12
4TASC White (U13)	4	4	0	8	11	13	12
5TCYSA Lady Twins Royal (U13)	3	3	2	8	6	6	11
6JSC Jammers Lady Blue	2	3	3	8	4	5	9
7PTFC Lady White	2	3	3	8	11	11	9
8GRYSA Lady Eagles	1	4	3	8	7	14	6
9DC United	0	3	5	8	6	9	5
10GUFC Blitz	1	5	2	8	9	19	5

W: Wins, L: Losses, T: Ties, GP: Games Played, GF: Goals For, GA: Goals Against,
PTS: Total Points, RPTS: Referee Points, SPTS: Sportsmanship Points, CSTM: Custom Points
Note: Standings do not include games played against non-conference teams.

Copyright © Clubspaces. All Rights Reserved.

Clubspaces
powered by active.com PARTNERED WITH ESPN

ADMIN

Triad Challenge League

North Carolina, USA

- Home
- Teams
- Schedules
- Standings
- Rules & Policies
- Forms
- Links
- League Info
- Associations
- Maps
- Venues
- CHALLENGEfest 2010
- Archived Standings
- About Us

Standings

Choose a division:
Spring 2010 - Triad Challenge League

Spring 2010 - Triad Challenge League - U14 Boys

U14B

Teams	W	L	T	GP	GF	GA	PTS
1TCYSA Twins Royal	7	1	0	8	14	3	21
2YSA Blue Ice	7	1	0	8	31	10	21
3NTSC Strikeforce White	6	1	1	8	21	8	19
4GUFC Fire	4	2	2	8	23	15	14
5DC United	4	4	0	8	17	14	12
6PTFC Grey	2	4	2	8	13	15	8
7TCYSA Twins Navy	1	3	4	8	13	16	7
8ICRD Lions	1	5	2	8	14	17	5
9ICRD S F Gladiators	0	5	3	8	13	29	3
10NTSC Strikeforce Red	0	6	2	8	8	40	2

W: Wins, L: Losses, T: Ties, GP: Games Played, GF: Goals For, GA: Goals Against,
PTS: Total Points, RPTS: Referee Points, SPTS: Sportsmanship Points, CSTM: Custom Points
Note: Standings do not include games played against non-conference teams.

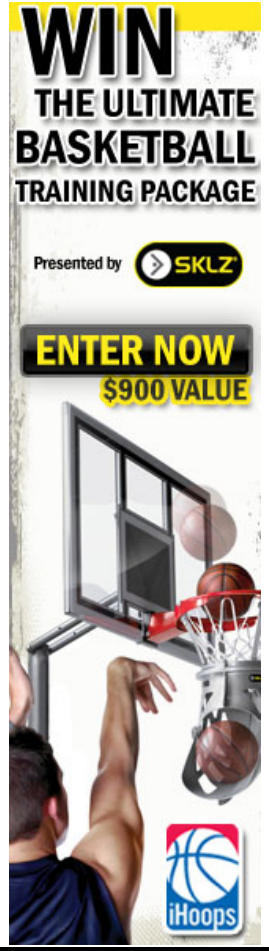

Copyright © Clubspaces. All Rights Reserved.

Clubspaces
powered by active.com PARTNERED WITH ESPN

Triad Challenge League

North Carolina, USA

Home
Teams
Schedules
Standings
Rules & Policies
Forms
Links
League Info
Associations
Maps
Venues
CHALLENGEfest 2010
Archived Standings
About Us

Standings

Choose a division:
Spring 2010 - Triad Challenge League

Spring 2010 - Triad Challenge League - U15 Boys

U15B

Teams	W	L	T	GP	GF	GA	PTS
1TCYSA Twins Royal	7	1	0	8	18	7	21
2GUFC Independiante Sante Fe	6	1	1	8	38	14	19
3URYSA North Stars	4	3	1	8	21	15	13
4GYSA Dynamo Silver	4	3	1	8	21	21	13
5GUFC Fury	3	5	0	8	15	28	9
6GUFC Extreme	2	5	1	8	10	18	7
7TCYSA Twins Gold	0	8	0	8	4	24	0

W: Wins, L: Losses, T: Ties, GP: Games Played, GF: Goals For, GA: Goals Against,
PTS: Total Points, RPTS: Referee Points, SPTS: Sportsmanship Points, CSTM: Custom Points
Note: Standings do not include games played against non-conference teams.

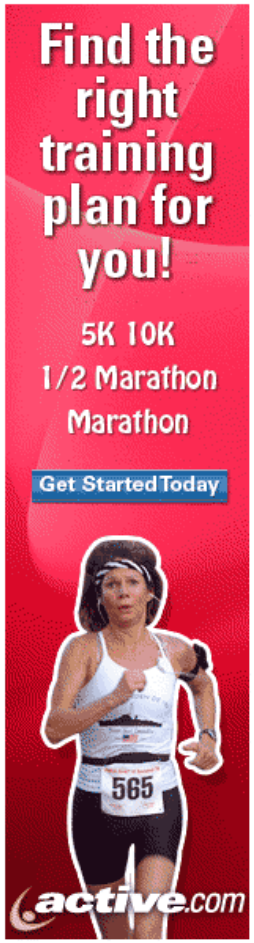

Copyright © Clubspaces. All Rights Reserved.

ADMIN

Clubspaces
powered by active.com PARTNERED WITH ESPN

Triad Challenge League

North Carolina, USA

Home
Teams
Schedules
Standings
Rules & Policies
Forms
Links
League Info
Associations
Maps
Venues
CHALLENGEfest 2010
Archived Standings
About Us

Standings

Choose a division:
Spring 2010 - Triad Challenge League

Spring 2010 - Triad Challenge League - U16 Boys

U16B

Teams	W	L	T	GP	GF	GA	PTS
1NTSC Strikeforce	7	0	1	8	17	4	22
2NDSL Sidekicks	4	1	3	8	19	8	15
3GYSA Dynamo Silver	4	1	2	7	11	6	14
4ICRD Fire	4	2	2	8	22	9	14
5PTFC White	4	4	0	8	17	11	12
6DC United	3	2	3	8	11	12	12
7TCYSA Twins Navy	2	3	2	7	7	12	8
8WOW Explosion	2	5	1	8	16	26	7
9ICRD AC Charge	1	7	0	8	9	21	3
10TASC White	0	6	0	6	3	23	0

W: Wins, L: Losses, T: Ties, GP: Games Played, GF: Goals For, GA: Goals Against,
PTS: Total Points, RPTS: Referee Points, SPTS: Sportsmanship Points, CSTM: Custom Points
Note: Standings do not include games played against non-conference teams.

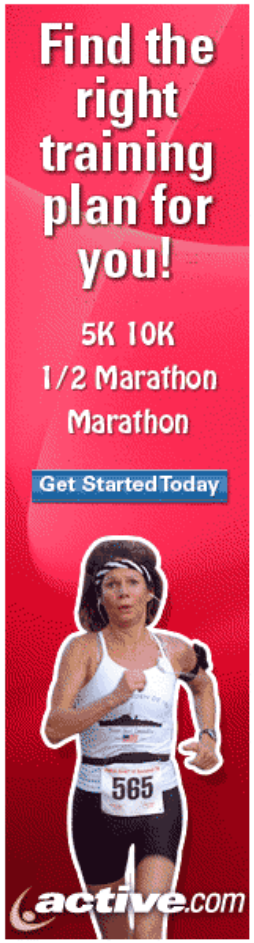

Copyright © Clubspaces. All Rights Reserved.

ADMIN

Triad Challenge League

North Carolina, USA

Home
Teams
Schedules
Standings
Rules & Policies
Forms
Links
League Info
Associations
Maps
Venues
CHALLENGEfest 2010
Archived Standings
About Us

Standings

Choose a division:
Spring 2010 - Triad Challenge League

Spring 2010 - Triad Challenge League - U17-18 Boys

U17-18B

Teams	W	L	T	GP	GF	GA	PTS
1ICRD Tornados (U18)	7	0	0	7	34	5	21
2YSA United (U18)	6	1	0	7	15	6	18
3WOW Explosion (U18)	4	3	0	7	20	19	12
4ICRD Eagles (U18)	3	3	2	8	14	15	11
5NTSC Strikeforce (U17)	3	3	1	7	14	17	10
6TCYSA Twins Royal (U18)	1	3	3	7	6	11	6
7GRYSA Warriors (U18)	0	5	2	7	3	17	2
8GRYSA Storm (U17)	0	6	2	8	4	20	2

W: Wins, L: Losses, T: Ties, GP: Games Played, GF: Goals For, GA: Goals Against,
PTS: Total Points, RPTS: Referee Points, SPTS: Sportsmanship Points, CSTM: Custom Points
Note: Standings do not include games played against non-conference teams.

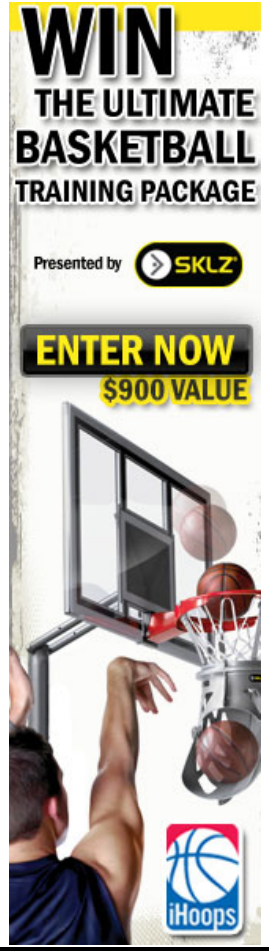

Copyright © Clubspaces. All Rights Reserved.

Clubspaces
powered by active.com PARTNERED WITH ESPN

ADMIN